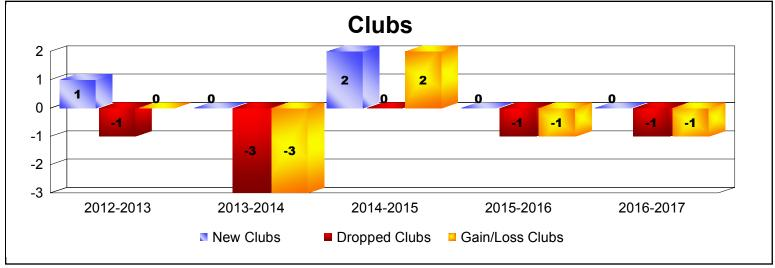
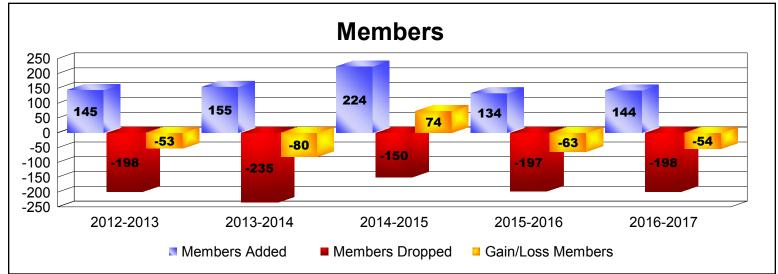
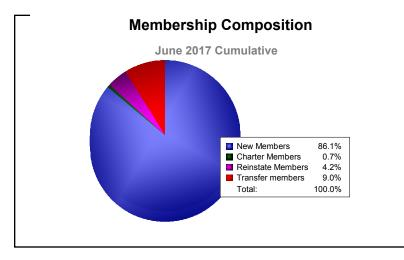
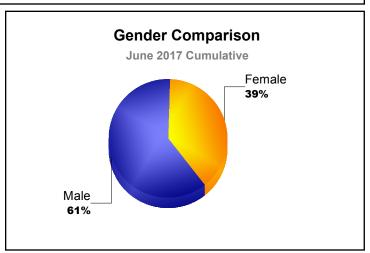
District 4 C6 As of June 2017 Cumulative

Year	New Clubs	Dropped Clubs	Gain/ Loss Clubs	New Members	Charter Members	Reinstate Members	Transfer Members	Total Member Added	Total Members Dropped	Gain/ Loss Members
2012-2013	1	-1	0	100	22	6	17	145	-198	-53
2013-2014	0	-3	-3	111	2	14	28	155	-235	-80
2014-2015	2	0	2	128	62	25	9	224	-150	74
2015-2016	0	-1	-1	115	7	4	8	134	-197	-63
2016-2017	0	-1	-1	124	1	6	13	144	-198	-54
Average	1	-1	-1	116	19	11	15	160	-196	-35









MBR0065 Page 1 of 1 7/21/2017 12:48:08PM